

Membrane Dryers KMM Series

Flow rate at inlet up to 4.40 m³/min





Why is it necessary to dry compressed air?

The atmospheric air drawn into a compressor is a mixture of gases that always contains water vapour. The amount of water vapour air can carry varies and is mostly dependent on temperature. When air temperature rises – as happens during compression – the air's ability to hold moisture increases also. When the air is cooled, its capacity to hold moisture reduces, which causes the water vapour to condense. This condensate is then removed in the centrifugal separator, or the air receiver, downstream from the compressor. Even then, the air can still be completely saturated with water vapour. This is why, as the air cools further, significant amounts of condensate can accumulate in the air distribution piping and at take-off points. Removing the moisture from the compressed air not only prevents costly breakdowns and production downtime, but also keeps maintenance and repair costs to a minimum.

How the membrane dryer module

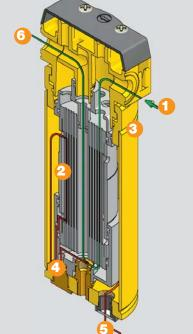
Moist compressed air flows into the module housing where it comes into contact with the membrane fibres. A minimal amount of this now dry compressed air is used as purge air and is drawn upwards around the fibres and expands to atmospheric pressure. The resulting increase in volume increases the air's water retention capacity. In combination with with the selectivity of the membrane, the differing water content of the purge air flow and the flow of air to be dried (both flowing in opposite directions), allows water molecules – almost exclusively – to diffuse through the fibre wall. There are separate outlets for the dried compressed air and the purge air.

Compressed air – Decentralised drying

KMM – Efficient, reliable, maintenance-free

The KAESER Membrane Module (KMM) not only features the unique '**Flow**' concept which is designed for long-term efficient air drying and maximum service life, but also uses new highly effective hollow fibre membranes that are woven in a densely packed "helix" wound structure. Requiring minimal space and no additional power source, the KMM achieves pressure dew points from +3 to -40 °C.

KAESER KOMPRESSOREN – the compressed air systems provider: From the compressor right through to the air treatment equipment, all components in a KAESER compressed air system are designed to work perfectly with one another in order to ensure unrivalled reliability and efficiency.





Exceptional dependability

KAESER

KAESER

The new KMM dryer design provides many advantages over conventional membrane dryer models, as the 'Flow' concept ensures outstanding drying results through highly effective moisture removal, enhanced pressure stability and reduced differential pressure.




High performance 'Flow' concept

The 'Flow' concept of inside to outside permeation enables the highly resistant membrane fibres in the dryer insert to ensure exceptional drying results.



Efficient helix structure

The internally coated membrane fibres are wound in a helix structure that increases the fibre surface area in contact with the compressed air. This results in even air distribution and increased efficiency in a reliable, compact drying unit.



Precision purge air nozzle

Precision purge air delivery via a specifically dimensioned nozzle significantly reduces operating costs, as only the required volume of compressed air for purge use is diverted.

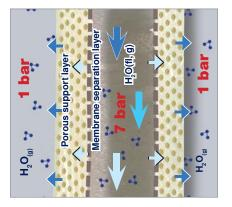


Energy-saving purge air stop valve (Option)

To avoid unnecessary flow of purge air, the solenoid stop valve on the purge air outlet can be set to close during times when there is no compressed air demand.



KMM – Eight decisive advantages



Flow' concept

Each hollow membrane fibre consists of a highly porous support layer and an internal separating membrane layer that is permeable only by water. Due to the differential pressure between the purge air and the damp compressed air, the moisture contained in the compressed air evaporates as it enters the fibres and permeates the separating membrane layer. This means that the pores in the support layer are always able to let water vapour through, even if moisture condenses on the module or fibres.

2 **Outstanding performance**

The spiralled helix structure of the fibres in the inner chamber of the dryer module means that the module is now shorter, yet has the same drying capacity as previous longer models. At the same time it presents the maximum membrane surface area to the moist air and ensures an even flow of air through the fibre module. This feature, combined with the 'Flow' concept, results in outstanding drying performance from a compact and highly efficient package. The helix fibre structure also promotes even distribution of air around the fibres and encourages water movement.



3 Maximum reliability

All functional components of the KMM dryer are integrated within a high-resilience enclosure. KAESER microfilters (option) installed upstream from the unit protect it from potential damage from dust, aerosol and oil contamination, whilst the KMM design ensures continuous compressed air drying. The actual composition (ratio of primary components, i.e. nitrogen and oxygen) of the air remains unchanged.



No additional power necessary 4

The KMM membrane dryer features a rugged housing, requires no external power source, has no moving parts and releases the moisture removed from the compressed air as harmless water vapour into the ambient surroundings. With only the pre- and after-filters requiring intermittent replacement, the dryer uses no additional consumable items.

Energy-saving purge air stop valve (Option)

To avoid unnecessary flow of purge air, the solenoid stop valve on the purge air outlet can be set to close during times when there is no compressed air demand. Furthermore, the valve provides unrivalled reliability and operated perfectly for well in excess of 1 million switching sequences under rigorous testing conditions.

Super-fine membrane fibres

Compared with conventional membrane fibres, the fibres in KAESER Membrane Modules (KMM) are much finer and far more densely packed. Consequently, the surface area available for compressed air drying is significantly larger. In turn, this delivers superior drying performance compared to conventional designs. The fibres are also mechanically stable, which means that they provide exceptional performance and long service life.

Efficient KAESER FILTER (Option) 7

Membrane dryers should always be protected by an efficient pre-filter. Efficient KAESER FILTER products are the ideal choice. They prevent contamination from coming into contact with the membrane fibres whilst also ensuring minimal pressure differential. Moreover, their service-friendly design not only allows simple, error-free opening and closing of the filter housing, but also enables quick and clean element changes.

Condensate drainage without pressure loss (Option)

For outstandingly safe and reliable condensate drainage, the upstream micro-filter can be equipped with an electronic ECO-DRAIN 31F that operates without pressure loss. This highly efficient condensate drain not only monitors its own service interval but also that of the connected compressed air filter element. Service interval status is indicated via LEDs and a floating warning contact.













Technical specifications – KMM membrane filter dryers

Model		e* (m³/min) wit v point reducti		Purge air volume in	Air connection	Dimensions in mm				Suitable pre-filter model	Mass*	Mass** in kg	
	+ 35 °C → + 3 °C	+35 °C → - 20 °C	+5 °C → - 20 °C	m³/min	Internal thread	А	В	С	D	KE/KB	Only dryer	With filter	
KMM 1	0.04	0.02	0.04	0.01	R 3/8	260	298	105	120	6	2.5	6.1	
KMM 2	0.13	0.08	0.13	0.02	R 3/8	362	400	105	120	6	2.8	6.4	
КММ З	0.28	0.16	0.26	0.04	R 3/8	464	502	105	120	6	3.0	6.6	
KMM 4	0.38	0.24	0.38	0.06	R 3/8	664	702	105	120	6	3.6	7.2	
KMM 5	0.68	0.40	0.67	0.10	R 3/4	473	514	133	120	9	4.9	9.3	
KMM 6	1.17	0.74	1.12	0.16	R 3/4	670	711	133	120	22	6.2	10.6	
KMM 7	1.97	0.98	1.83	0.30	R 1	718	762	164	120	22	7.6	12.4	
KMM 8	3.12	1.69	2.93	0.46	R 1	819	876	194	132	46	15.9	20.7	
КММ 9	3.97	2.27	3.81	0.59	R 1	978	1035	194	132	46	18.1	22.9	

*) Equivalent to ISO 7153, Option A: Reference point 1 bar_(dbb), 20°C, operating point: Inlet pressure 7 bar (g), Ambient temperature 20°C. – Please contact our technical department with regards to deviating operating conditions and special applications. — **) Mass purge air stop value approx. 1 kg

Correction factors for deviating operating pressure

Working pressure in bar (g)	5	6	7	8	9	10	11	12	13
Selected PDP ¹⁾ \rightarrow Factor fPDP + 3 °C	0.58	0.78	1.00	1.22	1.46	1.71	1.98	2.26	2.55
Selected PDP ¹⁾ \rightarrow Factor fPDP – 20 °C	0.57	0.78	1.00	1.20	1.41	1.64	1.86	2.10	2.34
Purge air \rightarrow Factor fPurge	0.75	0.88	1.00	1.13	1.25	1.38	1.50	1.63	1.75

¹⁾ PDP = Pressure dew point

Purge air shut-off valve

Voltage (valve open when de-energised)							
Standard	230V/1ph/50Hz*	240V/1ph/60Hz					
Optional	460V/1ph/60Hz**	120V/1ph/60Hz					
		110V/1ph/50Hz					

*) Multi-region — **) No CE Certification

Metal wall bracket

Wall mounting of the entire KMM unit is made simple with available wall brackets

- Self monitoring

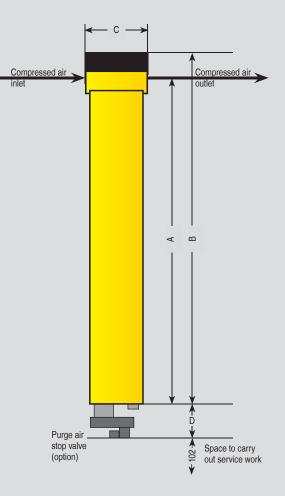






Dimensions:

KMM compressed air dryer

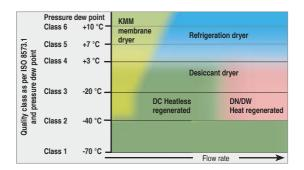


Upstream coalescence filter with ECO-DRAIN 31 F (option) electronic condensate drain

- High quality level sensor
- Intelligent electronic controls
- Dependable condensate drainage without pressure loss



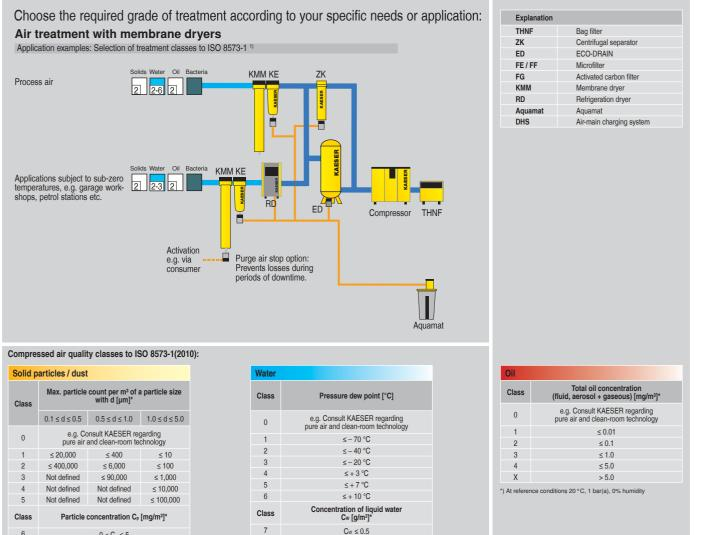




Fields of use for membrane dryers

- Limited space and/or mobile operation (container, vehicle)
- · Seasonal operation at sub-zero temperatures downstream of a refrigeration dryer for pressure dew points below +3 °C (workshops, petrol stations)
- · Drying of relatively small air volumes directly at air-consuming equipment, e.g. CNC machines

Different fields of application require different grades of air treatment





6

7

Х

 $0 < C_p \le 5$

 $5 < C_p \le 10$

C_p > 10

KAESER KOMPRESSOREN SE

8

9

Х

P.O. Box 2143 - 96410 Coburg - GERMANY - Tel +49 9561 640-0 - Fax +49 9561 640130 e-mail: productinfo@kaeser.com - www.kaeser.com

0.5 < Cw ≤ 5

 $5 < C_w \le 10$

Cw ≤ 10